Division of Acute Disease Prevention and Emergency Response
Center for Acute Disease Epidemiology

Iowa Influenza Surveillance Network (IISN)

Influenza-like Illness (ILI) and Other Respiratory Viruses
Weekly Activity Report
For the week ending October 27, 2012, Week 43

Quick Stats for this reporting week

Iowa activity level[1]	**Local**
Percent of outpatient visits for ILI[2]	0.7 % (baseline 2.1%)
Percent of influenza rapid test positive	8.8% (10/114)
Percent of RSV rapid tests positive	10.6% (5/47)
Percent school absence due to illness	2.0%
Number of schools with ≥10% absence due to illness	1
Influenza-associated hospitalizations*	2/6466 inpatients surveyed
Influenza-associated pediatric mortality**	0

** Hospitalizations due to influenza are voluntarily reported through a weekly survey of Iowa sentinel hospitals.*
***CDC asks states to report any pediatric death (<18 years old) associated with influenza*
Note: All data in this report are provisional and may change as additional reports are received

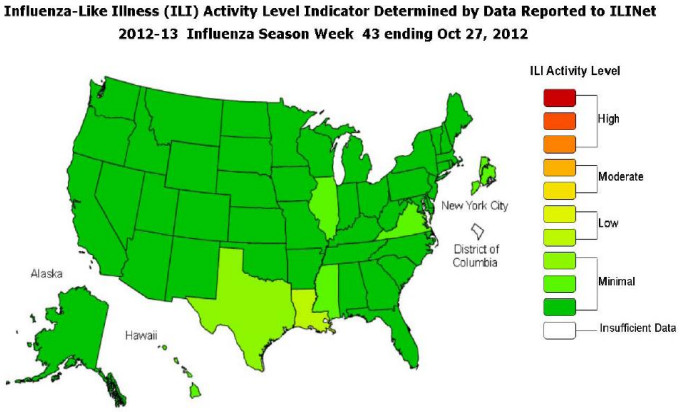

*This map uses the proportion of outpatient visits to health care providers for influenza-like illness to measure the ILI activity level within a state. It does not, however, measure the extent of geographic spread of flu within a state.

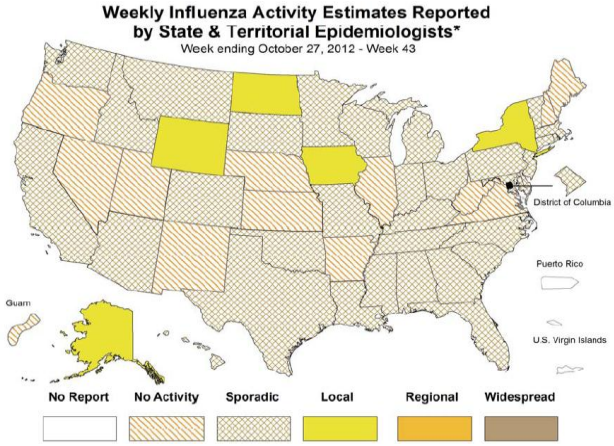

*This map indicates geographic spread & does not measure the severity of influenza activity.

Iowa statewide activity summary

The influenza activity in Iowa remains local. In this reporting week, the State Hygienic Laboratory (SHL) confirmed a total of 25 cases of seasonal influenza including 24 influenza A (H3), and one influenza B. The proportion of outpatient visits due to influenza-like illness (ILI) increased slightly from the previous week, but remained low and below the regional baseline. The percent of both influenza and respiratory syncytial virus (RSV) rapid tests that tested positive increased from the previous week. There were two influenza-associated hospitalizations reported from sentinel hospitals for this reporting period. There was also one school which reported 10 percent or greater absenteeism due to illness. In addition, four respiratory syncytial virus (RSV) cases were detected during this reporting week. Thus far this season, the other respiratory viruses that have been identified include adenovirus, rhinovirus, parainfluenza 2-3, RSV, and human metapneumovirus (hMPV).

National activity summary - www.cdc.gov

Synopsis: During week 43 (October 21-27, 2012), influenza activity remained low in the United States.

---

[1] **No Activity:** No laboratory-confirmed cases of influenza and no reported increase in the number of cases of influenza-like illness (ILI[2]).
Sporadic: Isolated laboratory-confirmed influenza cases or a single influenza outbreak has been reported, but there is no increase in cases of ILI[2].
Local: Outbreaks of influenza or increases in ILI cases and recent laboratory-confirmed influenza in a single region of the state.
Regional: Outbreaks of influenza or increases in ILI and recent laboratory-confirmed influenza in at least two but less than half the regions of the state.
Widespread: Outbreaks of influenza or increases in ILI cases and recent laboratory-confirmed influenza in at least half the regions of the state.
[2] ILI: Influenza-like Illness is defined as a fever of ≥100° F as well as cough and/or sore throat.

- **Viral Surveillance**: Of 3,036 specimens tested and reported by U.S. World Health Organization and National Respiratory and Enteric Virus Surveillance System collaborating laboratories during week 43, 188 (6.2 percent) were positive for influenza.
- **Pneumonia and Influenza Mortality**: The proportion of deaths attributed to pneumonia and influenza was above the epidemic threshold.
- **Influenza-associated Pediatric Deaths**: No influenza-associated pediatric deaths were reported.
- **Outpatient Illness Surveillance**: The proportion of outpatient visits for influenza-like illness (ILI) was 1.1 percent, which is below the national baseline of 2.2 percent. All 10 regions reported ILI below region-specific baseline levels. One state experienced low ILI activity; 49 states and New York City experienced minimal ILI activity, and the District of Columbia had insufficient data.
- **Geographic Spread of Influenza**: The geographic spread of influenza in five states was reported as local; the District of Columbia and 33 states reported sporadic activity; Guam and 12 states reported no influenza activity, and Puerto Rico and the U.S. Virgin Islands did not report.

International activity summary - www.who.int

Many countries of the Northern Hemisphere temperate region are reporting increasing sporadic detections of influenza viruses, but numbers are still low and none have crossed their seasonal threshold. No recent cases of the swine origin influenza A (H3N2)v virus have been reported since the start of the school season in the United States of America. A few countries in tropical areas have experienced active transmission of influenza in recent weeks. Most notable are Nicaragua and Costa Rica in the Americas, where influenza type B has been the most commonly detected virus in recent weeks, and Sri Lanka, Nepal, and Thailand in Asia, where influenza A (H1N1) pdm09 has been slightly more common than influenza type B. In Sub-Saharan Africa, the countries of West (Senegal and Cote d'Ivoire) and Central African (Cameroon) have reported increasing detections of influenza virus, primarily A (H3N2). Influenza activity in most areas of temperate countries of the Southern Hemisphere is now at inter-seasonal levels.

Laboratory surveillance program – *influenza and other respiratory viruses*

The State Hygienic Laboratory (SHL) is the primary lab for influenza testing and reporting in Iowa. SHL reports the number of tests performed and the type and strain of positive tests to the influenza surveillance network several times every week. In addition, SHL surveys clinical and reference labs for the number of rapid-antigen tests performed and number positive weekly. This report also includes the positive non-influenza virus tests reported from SHL, the Dunes Medical Laboratories at Mercy Medical Center in Sioux City, and Iowa Methodist Medical Center in Des Moines.

Specimens tested by the State Hygienic Laboratory

Table 1. Influenza viruses isolated

	Current week	*Cumulative since 9/2/12*
Flu A	24 (35%)	84 (28%)
A (2009 H1N1)	0 (0%)	1 (<1%)
A (H3)	24 (35%)	83 (25%)
A (H3N2) variant	0 (0%)	0 (0%)
Subtyping not reported	0 (0%)	0 (0%)
Flu B	1 (1%)	4 (1%)
Equivocal	0 (0%)	0 (0%)
Indeterminate	1 (1%)	1 (<1%)
Negative	42 (62%)	208 (70%)
Total	67	297

Table 2. Influenza viruses by age group 9/2/12 to present week

Age group	*Flu A (2009 H1N1)*	*Flu A (H3)*	*Flu A (H3N2) Variant*	*Flu A (no typing)*	*Flu B*
0-4	0 (0%)	18 (22%)	0 (0%)	0 (0%)	0 (0%)
5-17	1 (100%)	28 (34%)	0 (0%)	0 (0%)	4 (100%)
18-24	0 (0%)	6 (7%)	0 (0%)	0 (0%)	0 (0%)
25-49	0 (0%)	10 (12%)	0 (0%)	0 (0%)	0 (0%)
50-64	0 (0%)	5 (6%)	0 (0%)	0 (0%)	0 (0%)
>64	0 (0%)	16 (19%)	0 (0%)	0 (0%)	0 (0%)
Total	1	83	0	0	4

Note that counts may not add up to the total due to missing age information

Table 3. Number of positive results for non-influenza respiratory virus isolated by the State Hygienic Laboratory, Mercy Dunes in Sioux City, and Iowa Methodist Medical Center

	Current week	*Cumulative since 9/2/12*
Adenovirus	0	1
Parainfluenza Virus Type 1	0	0
Parainfluenza Virus Type 2	0	5
Parainfluenza Virus Type 3	0	12
Rhinovirus	0	17
Respiratory syncytial virus (RSV)	4	9
human metapneumovirus (hMPV)	0	1

Table 4. Percent of influenza rapid tests positive and number of tests performed by region for the present week

Region*	Influenza					RSV		
	Tested	*Flu A*	*Flu B*	*Both*	*% Positive*	*Tested*	*Positive*	*% Positive*
Region 1	48	6	0	0	12.5%	22	4	18.2%
Region 2	7	0	0	0	0.0%	5	0	0.0%
Region 3	10	0	0	0	0.0%	4	0	0.0%
Region 4	6	0	0	0	0.0%	2	0	0.0%
Region 5	19	4	0	0	21.1%	1	0	0.0%
Region 6	24	0	0	0	0.0%	13	1	7.7%

*Region 1- Boone, Calhoun, Carroll, Dallas, Greene, Grundy, Hamilton, Hardin, Jasper, Marshall, Polk, Poweshiek, Story, Tama, Warren, Webster; **Region 2**- Allamakee, Bremer, Butler, Cerro Gordo, Chickasaw, Emmet, Fayette, Floyd, Franklin, Hancock, Howard, Humboldt, Kossuth, Mitchell, Winnebago, Winneshiek, Worth, Wright; **Region 3**- Buena Vista, Cherokee, Clay, Crawford, Dickinson, Ida, Lyon, Monona, O'Brien, Osceola, Palo Alto, Plymouth, Pocahontas, Sac, Sioux, Woodbury; **Region 4**- Adair, Adams, Audubon, Cass, Clarke, Decatur, Fremont, Guthrie, Harrison, Madison, Mills, Montgomery, Page, Pottawattamie, Ringgold, Shelby, Taylor, Union; **Region 5**- Appanoose, Davis, Des Moines, Henry, Jefferson, Keokuk, Lee, Louisa, Lucas, Mahaska, Marion, Monroe, Muscatine, Van Buren, Wapello, Washington, Wayne; **Region 6**- Benton, Black Hawk, Buchanan, Cedar, Clayton, Clinton, Delaware, Dubuque, Iowa, Jackson, Johnson, Jones, Linn, Scott.

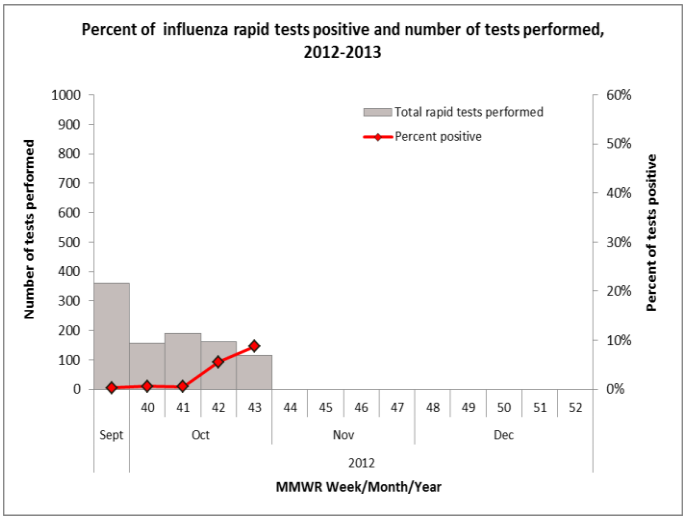

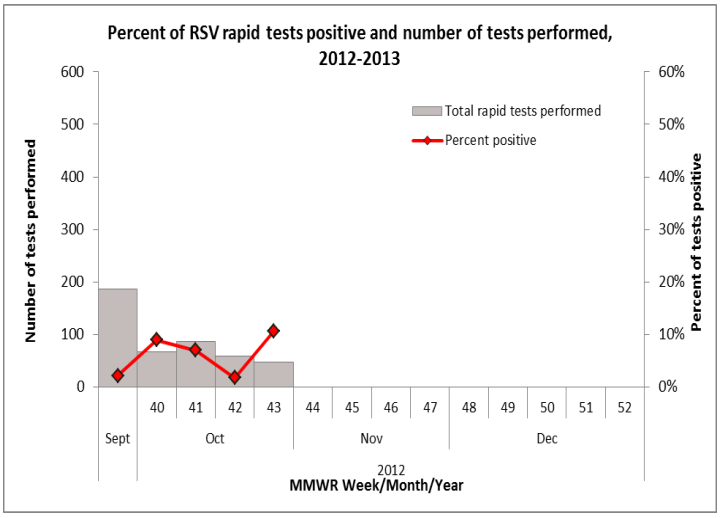

Outpatient health care provider surveillance program (ILINet)

Outpatient health care providers who participate in the ILINet (a national influenza surveillance program) report the number of patients seen with influenza-like illness and the total number of patient visits each week. This system is a key part of Iowa's influenza surveillance. Any Iowa health care providers who are interested in joining this important surveillance program, please contact Yumei Sun at 515-281-7134 or yumei.sun@idph.iowa.gov for more information.

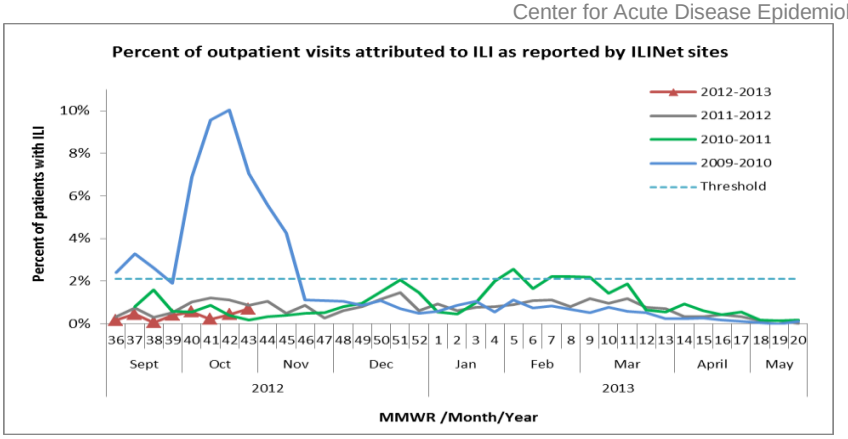

Influenza-associated hospitalizations

Twenty-one sentinel hospitals that participate in IISN voluntarily track and report the number of influenza-associated hospitalizations and the total number of inpatients each week.

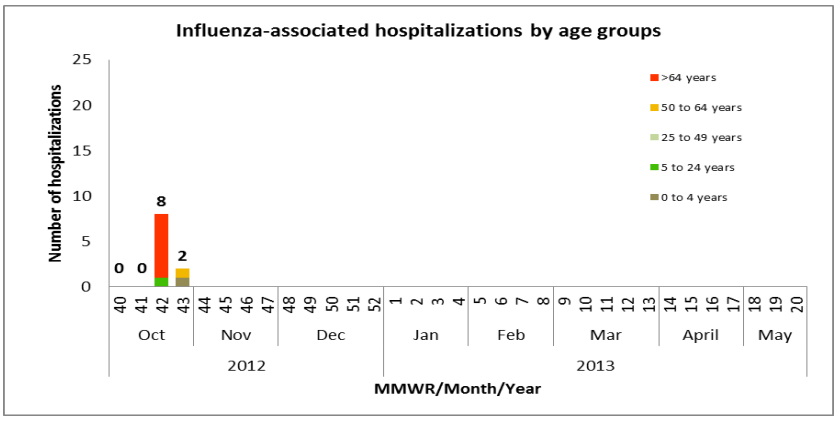

School surveillance program

Approximately 80 schools participating in IISN voluntarily track and report absence due to all illness (including non-influenza illnesses) and the total enrollment each week.

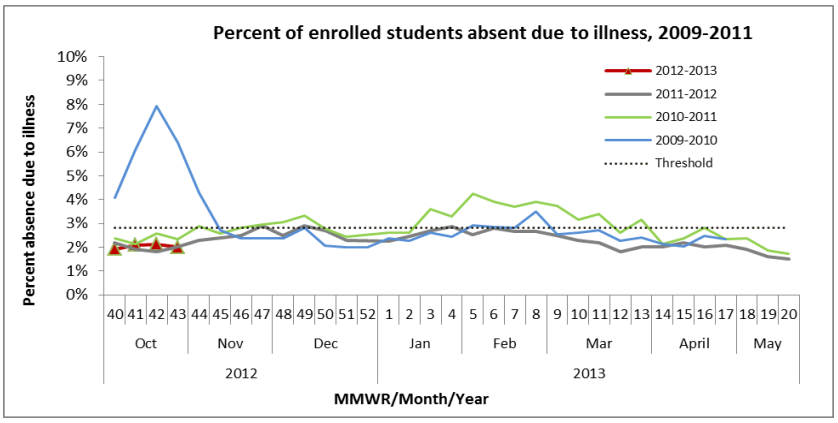

Seasonal influenza vaccination

Seasonal influenza vaccination in Iowa is based on doses reported to the Iowa Immunization Registry Information System[3] (IRIS). IRIS is a confidential, computerized, population-based system that tracks immunizations for children, adolescents and adults who are seen in a variety of public and private healthcare provider sites throughout the state.

[3] For information on the immunization data, contact Kim Tichy, IRIS coordinator, at 515-281-4288 or Kimberly.Tichy@idph.iowa.gov

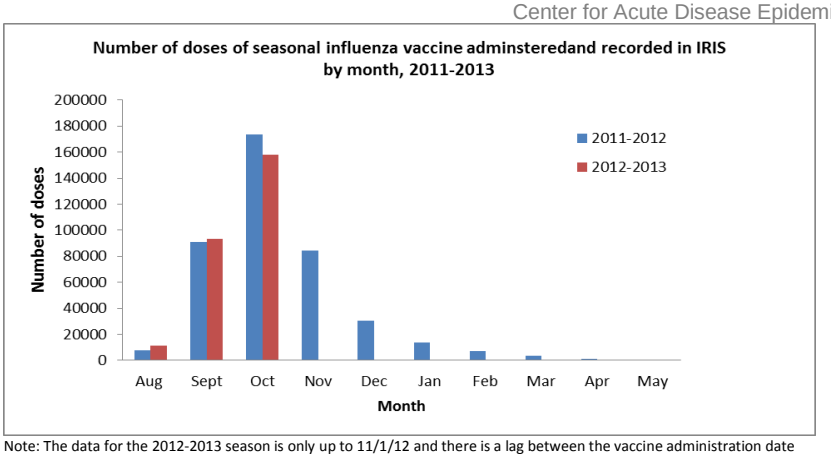

Note: The data for the 2012-2013 season is only up to 11/1/12 and there is a lag between the vaccine administration date and the date reported to the IRIS. Therefore, the current season's data will be adjusted as additional data is received.